

Property Summary



Lease Rate \$9.50 - 11.50 SF/YR

OFFERING SUMMARY

Building Size: 50,000 SF
Available SF: 2,500 - 7,527 SF
Year Built: 1955
Zoning: IU-1

PROPERTY OVERVIEW


SVN Commercial Realty is pleased to present this multi-tenant warehouse consisting of seven bays, most with its own office, grade level door(s), and electric meter. Professionally Owned and Managed.

PROPERTY HIGHLIGHTS


- Bay #5315 | Three (3) Offices, Restroom & One (1) Street Level Door
- Bay #5321 | No Office, Restroom & One [1] Street Level Door
- Shared Attributes:
- Heavy Power | 240V
- LED Lighting | 16' Clear
- Easy Access to I-95, Palmetto Expy, & Dolphin Expy


SPACES	LEASE RATE	SPACE SIZE
Bay 5321	\$11.50 SF/yr	2,500 SF
Bay 5315	\$9.50 SF/yr	5,027 SF
Bays 5315-5321	\$9.50 SF/yr	7,527 SF

Property Photos

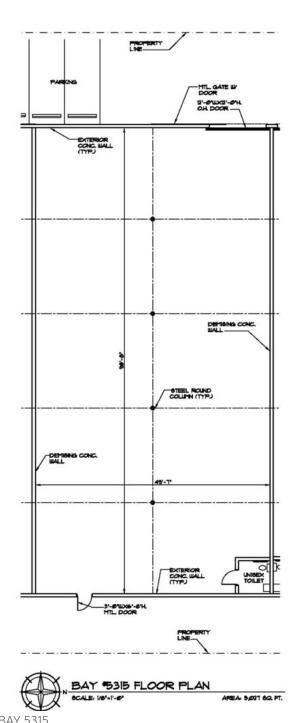


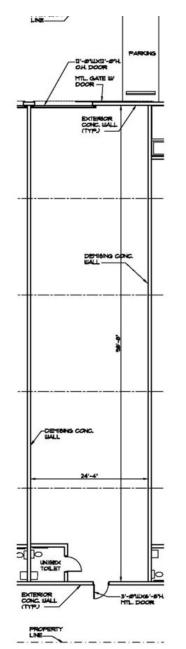






Floor Plans





BAY 5321 2,500 SF | BAYS CAN BE COMBINED FOR A TOTAL OF 7,527 SF

5,027 SF | BAYS CAN BE COMBINED FOR A TOTAL OF 7,527 SF